RK30880E Water-In-Fuel (WIF) Detection Kit

Instruction Part Number 14400 Rev B

This kit includes new and enhanced detection electronics built into the probe body and works with 12 or 24 volt DC systems.

Once the level of collected water rises to make contact between the two probe tips, a yellow warning light will illuminate, indicating time to drain water and contaminants from the collection bowl.

Follow draining instructions provided with each fuel filter/ water separator to drain the collection bowl. After water has been drained, the warning light will reset and no longer be illuminated.

Product Features

- Includes a warning light and mounting panel
- WIF housing permanently marked for identification
- Built-in detection amplifier
- Circuit board power controller (10 volt continuous)
- Reverse polarity protection
- False detection prevention (water slosh delay)
- Electromagnetic compatibility (EMC)



Contact Information

Parker Hannifin Corporation **Racor Division** P.O. Box 3208 3400 Finch Road Modesto, CA 95353

phone 800 344 3286 209 521 7860 fax 209 529 3278 racor@parker.com parker.com/racor

Parker Racor



RK30880E

Specifications	
Port Thread Size	1/2"-20 UNF
Housing	Glass-filled Nylon
Volts DC	12 or 24
Ohm (trigger threshold)	47K
Ambient Fuel Temperature	-40° to +250°F (-40° to +121°C)

Installation Guidelines

Disconnect the Negative terminal from the battery to avoid the potential hazard of electrical shock. Run the wires in protected locations and avoid hot surfaces and places that could pinch or rub on the wires.

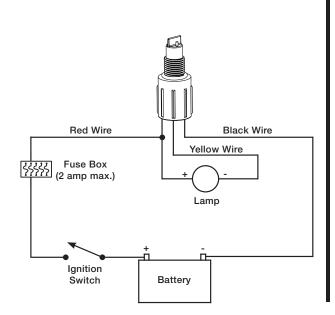
- Lubricate o-ring on water probe with silicone lube or clean motor oil, then install into collection bowl. Tighten probe body snugly by hand only.
- Connect BLACK wire on connector assembly to ground, RED wire to +12/24 vdc, and YELLOW wire to either wire of supplied lamp (use a supplied

Installation Schematic

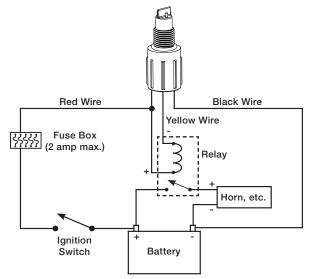
butt splice connector). This will send a ground (-) signal once water is detected.

Note: The yellow output wire sends a ground signal (-) when water is detected. This signal can only support a 1 amp load so the provided lamp is ideal. Should you want this signal to trigger a warning device that draws more than 1 amp, use a relay (customer supplied) to drive the device. The yellow wire (ground signal) should be attached to the coil ground terminal of the relay. Once water is detected, the ground signal will activate the coil, thus closing the power contacts to drive your device (horn, buzzer, etc.).

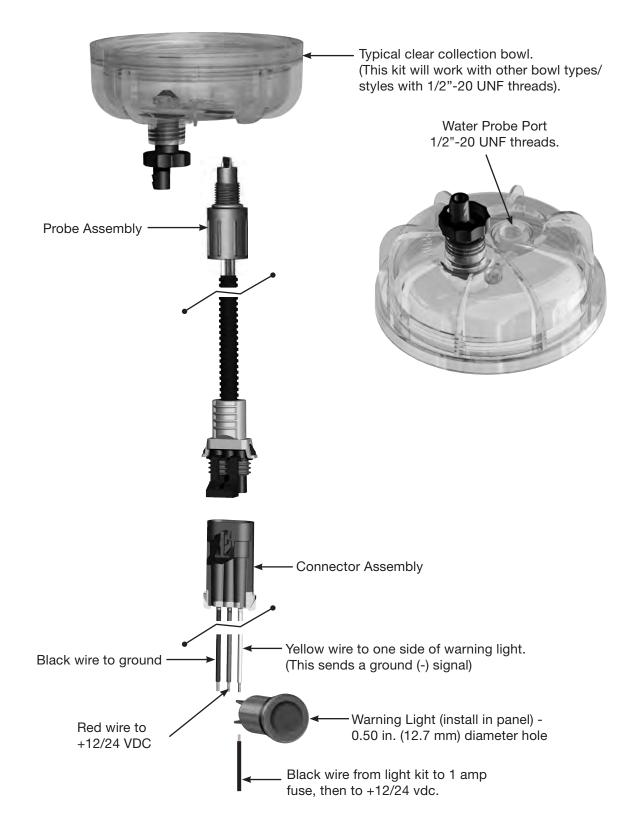
- Use loose black wire (supplied with lamp) and butt splice connector to connect other side of lamp to 1 amp fuse, then to +12/24 vdc.
- Mount plastic under-dash bracket and install lamp into bracket hole or drill a 0.50" (12.7 mm) diameter hole in panel and mount lamp directly to panel.
- 5. Use cable ties to secure any loose wires. Reconnect positive battery terminal.



Installation Schematic Using Customer-Supplied Relay



Installation Information



Limited Warranties Statement

All products manufactured or distributed by Racor are subject to the following, and only the following, LIMITED EXPRESS WARRANTIES, and no others: For a period of one (1) year from and after the date of purchase of a new Racor product, Racor warrants and guarantees only to the original purchaser-user that such a product shall be free from defects of materials and workmanship in the manufacturing process. The warranty period for pumps and motors is specifically limited to ninety (90) days from date of purchase. A product claimed to be defective must be returned to the place of purchase. Racor, at its sole option, shall replace the defective product with a comparable new product or repair the defective product. This express warranty shall be inapplicable to any product not properly installed and properly used by the purchaser-user or to any product damaged or impaired by external forces.

THIS IS THE EXTENT OF WARRANTIES AVAILABLE ON THIS PRODUCT. RACOR SHALL HAVE NO LIABILITY WHATSOEVER FOR CONSEQUENTIAL DAMAGES

© Parker Hannifin Corporation

FLOWING FROM THE USE OF ANY DEFECTIVE PRODUCT OR BY REASON OF THE FAILURE OF ANY PRODUCT. RACOR SPECIFICALLY DISAVOWS ALL OTHER WARRANTIES. EXPRESS OR IMPLIED INCLUDING, WITHOUT LIMITATION, ALL WARRANTIES OF FITNESS FOR A PARTICULAR PURPOSE (EXCEPT FOR THOSE WHICH APPLY TO PRODUCT OR PART THEREOF THAT IS USED OR BOUGHT FOR USE PRIMARILY FOR PERSONAL, FAMILY, OR HOUSEHOLD PURPOSES), WARRANTIES OF **DESCRIPTION, WARRANTIES** OF MERCHANTABILITY, TRADE USAGE OR WARRANTIES OR TRADE USAGE.

Warning

Failure or improper selection or improper use of the products and/or systems described herein or related items can cause death, personal injury and property damage. This document and other information from Parker Hannifin Corporation, its subsidiaries and authorized distributors provide product

and/or system options for further investigation by users having technical expertise. It is important that you analyze all aspects of your application and review the information concerning the product or system in the current product catalog. Due to the variety of operating conditions and applications for these products or systems, the user, through its own analysis and testing, is solely responsible for making the final selection of the products and systems and assuring that all performance, safety and warning requirements of the applications are met. The products described herein, including with limitation, product features, specifications, designs, availability and pricing, are subject to change by Parker Hannifin Corporation and its subsidiaries at any time without notice.

The following statement is required pursuant to proposition 65, applicable in the State of California: 'This product may contain a chemical known to the State of California to cause cancer or reproductive toxicity'.

January 2013



ENGINEERING YOUR SUCCESS.