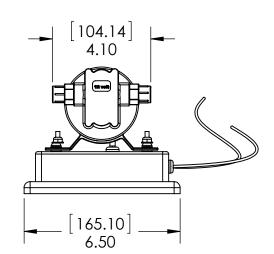
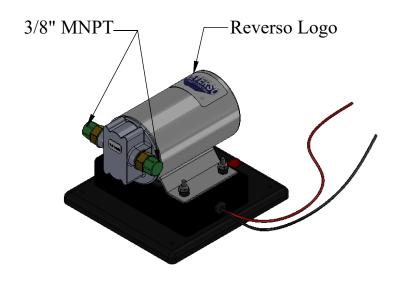
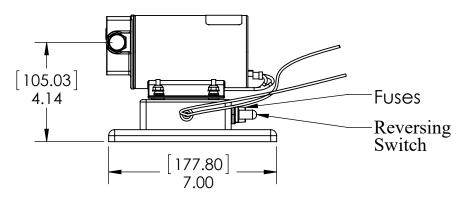
Part #: 29-2227

[4.76] Ø.19 [133.35] 5.25 [146.05] 5.75



All Dimensions for Reference Only Secondary Dimensions in Millimeters





All Dimensions for Reference Only

TECHNICAL SI ECHICATIONS	
Port Size - 3/8" MNPT	
Weight - 6.8 lbs. / 3 kg	
Power - 12 Volt @ 7.5AMP	

Flow Rate - 2.1 GPM / 7.9 LPM

TECHNICAL SPECIFICATIONS

THE INFORMATION CONTAINED IN THIS DRAWING IS THE SOLE PROPERTY OF **REVERSO PUMPS**ANY REPRODUCTION IN PART OR AS A WHOLE WITHOUT THE WRITTEN PERMISSION OF **REVERSO PUMPS**IS PROHIBITED.

PROPRIETARY AND CONFIDENTIAL

UNLESS OTHERWISE SPECIFIED:

DIMENSIONS ARE IN INCHES

FRACTIONAL±1/64 ANGULAR: MACH± BEND±0.2 TWO PLACE DECIMAL±.01 THREE PLACE DECIMAL±.005 DO NOT SCALE DRAWING

TOLERANCES:

		INAME	DATE	1
	DRAWN	JC	9/22/2017	J
	CHECKED	JC	9/25/2017	TITLE:
	ENG APPR.			
:	MFG APPR.			
	Q.A.			
	COMMENTS:			
				SIZE

REVERSO PUMPS

GP-302R-12L - GP-302 Low Speed Pump with Base and Reversing Switch - 12 volt

SIZE	DWG. NO.			REV
A	GP-302R-12L-ER-R_A		A	
SCALE:	1:4	WEIGHT:	SHI	EET 1 OF 1