

Wiring of S-link system




Explaining S-link

S-link is a "CanBus" based control system with full intelligent communication between all units in the system, much like a computer network.

Main advantages include:

- Round, compact and waterproof plugs with unique keying to avoid faulty hookup
- Unlimited number of commands or information transfer on a single cable
- Proprietary Sleipner commands, but built 100% on NMFA 2000 standard





S-link cable parts

Backbone cables

Forms the main "loop" around the boat Part #: 6 1320-xxM (xx=length)

- 0,2 m
- 2,0 m
- 4,0 m
- 7,0 m
- 15.0 m
- 20,0 m

Spur cables

Must be used to connect all parts to the backbone cable (one for each component, no exeptions), recommended to be as short as practically possible Part #: 6 1321-xxM (xx=length)

- 0,4 m
- 1,0 m
- 3,0 m
- 5,0 m

Power cable (spur)

Must be one in each system, delivered in the length of 2,5m Part #: 6 1328

T-connector

Must be one for each spur, including the power cable Part #: 6 1326

End terminator

Must be one in each end of the backbone "loop"

Part #: 6 1327

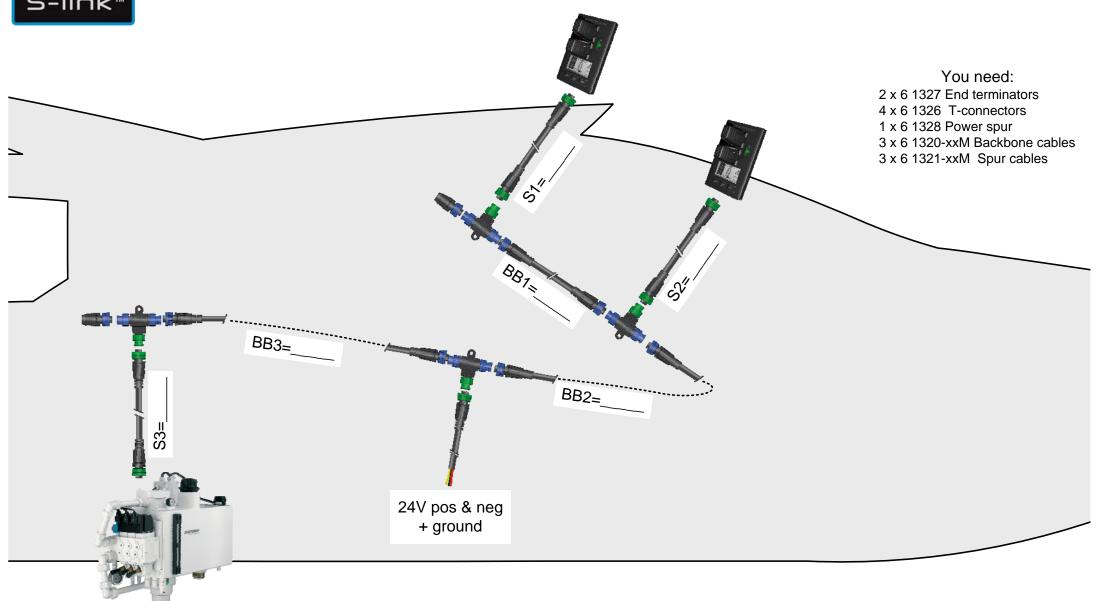






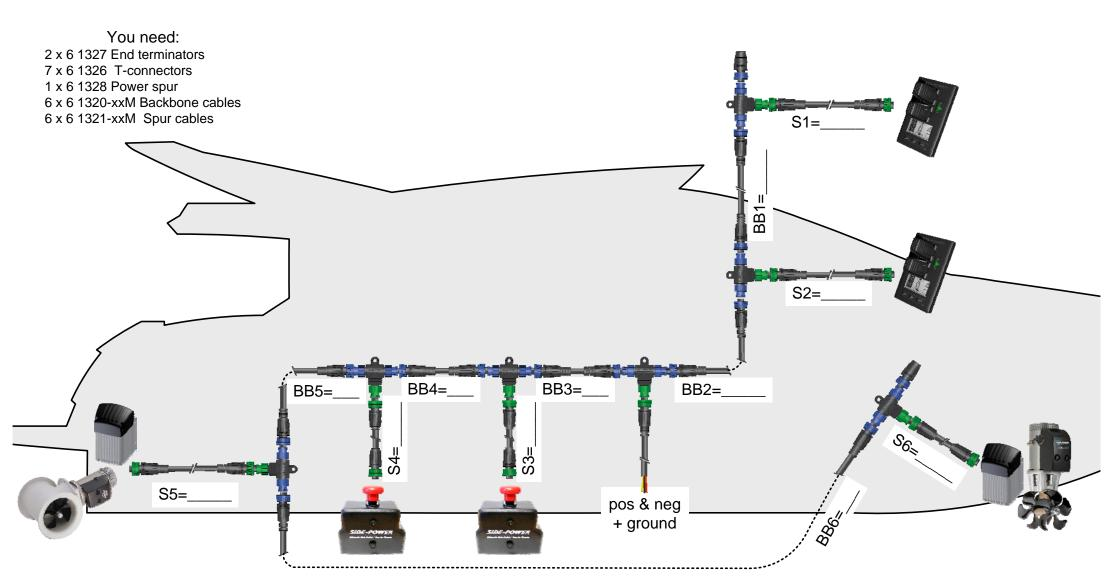


Example of the control wiring with S-link system for boats with two control positions and hydraulic thruster system.



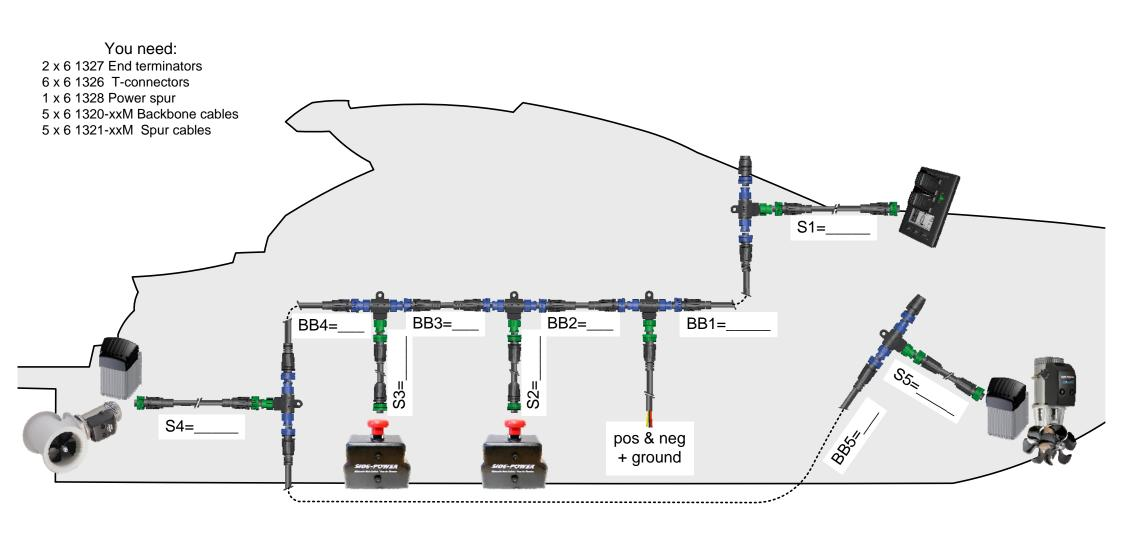


Example of the control wiring with S-link system for boats with two control positions and two DC proportional thrusters.





Example of the control wiring with S-link system for boats with one control positions and two DC proportional thrusters.





Example of the control wiring with S-link system for boats with one control position and one retractable thruster.

